

Swedbank Pension Fund V60 (Growth strategy)

Factsheet | Data as of 28 February 2023

Investment principles

The Fund is a voluntary pension fund. Its main purpose is to provide the Funds' unit holders with additional income in addition to the state after reaching the retirement age. Up to 60% of the Fund's assets may be invested in instruments with equity risk, with the remaining portion of the Fund's assets invested in bonds, money market instruments, deposits, immovables and other assets permitted by legislation.

Risk and Reward profile

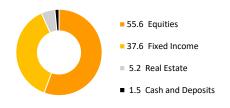
| Lower risk | | | | | | Higher risk | | | |
|-------------------|---|---|---|---|---|--------------------|----|-------|--|
| Potentially lower | | | | | | Potentially higher | | | |
| rewards | | | | | | | re | wards | |
| | 1 | 2 | 3 | 4 | 5 | 6 | 7 | | |

The categories specified in the risk scale are based on the fluctuation of the value of the Fund's assets or the appropriate allocation of assets during the last five years.

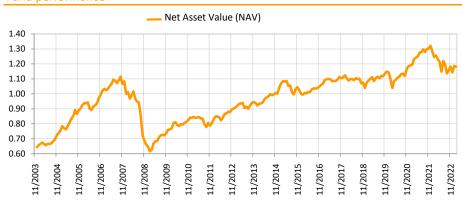
Fund information

Fund Management Company Swedbank Investeerimisfondid AS Portfolio Managers Ene Õunmaa, Katrin Rahe, Pertti Rahnel Inception year 2003 EE3600071031 ISIN code 39 340 652 EUR Net Assets (AUM) 1.18140 EUR Net Asset Value (NAV) Ongoing Charge 1.05% Subscription Fee 0% Redemption Fee 1%

Asset allocation (%)



Fund performance*




Equity region exposure (%)



Historical Performance*

| | YTD | 1 month | 3 months | 1 year | 2 years | 3 years | 5 years | Inception |
|-----------------|------|---------|----------|--------|---------|---------|---------|-----------|
| Performance | 3.4% | -0.5% | -0.1% | -5.1% | -1.2% | 7.2% | 6.9% | 84.7% |
| Annualized retu | rn | | | -5.1% | -0.6% | 2.3% | 1.3% | 3.2% |
| Year | 2015 | 2016 | 2017 | 2018 | 2019 | 2020 | 2021 | 2022 |
| Performance | 2.3% | 3.5% | 4.6% | -6.2% | 10.6% | 3.1% | 11.5% | -13.5% |

Fixed Income region exposure (%)



Standard deviation of returns (over the last 3 years)

9.4%

Top 10 holdings (%)

| _ 1 | |
|--|--------|
| Equity portfolio | Weight |
| Swedbank Robur Access Global | 17.3 |
| Swedbank Robur Access Edge Glo | 11.3 |
| Swedbank Robur Access Edge Eme | 5.1 |
| Swedbank Robur Access Europa | 4.3 |
| UBS ETF-MSCI Emerging Markets UCITS | 3.5 |
| Fixed Income portfolio | |
| Amundi Index Euro Agg Corporate Sri - Ucits Etf Dr | 7.9 |
| Swedbank Robur Corporate Bond Europe High Yield A | 3.0 |
| iShares EUR High Yield Corp Bond ESG UCITS ETF | 2.6 |
| Spain Government 1.600% 30.04.2025 | 1.5 |
| LHV Group AS 8.000% Perpetual | 1.3 |
| | |

Currency exposure (%)

