

# Swedbank Pension Fund V60 (Growth strategy)

Factsheet | Data as of 31 July 2020

#### Investment principles

Swedbank Pension Fund V60 (Growth Strategy) is a contractual investment fund founded for providing supplementary funded pension. The objective of the Fund is a long-term growth of the value of the Fund's assets by means of investing up to 60% of the assets in equity-risk securities and the remaining part of the assets in bonds, money-market instruments, deposits, immovables and other assets.

## Risk and Reward profile

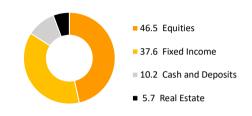
Lower risk						Higher risk			
Potentially lower						Potentially higher			
rewards rew								ewards	
	1	2	3	4	5	6	7		

The categories specified in the risk scale are based on the fluctuation of the value of the Fund's assets during the last five years.

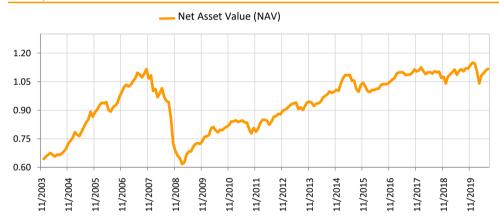
### **Fund information**

**Fund Management Company** Swedbank Investeerimisfondid AS Portfolio Managers Ene Õunmaa, Katrin Rahe, Pertti Rahnel Inception year 2003 EE3600071031 ISIN code 26 020 094 EUR Net Assets (AUM) Net Asset Value (NAV) 1.11630 EUR **Ongoing Charge** 1.31% Subscription Fee 0.0% Redemption Fee 1.0%

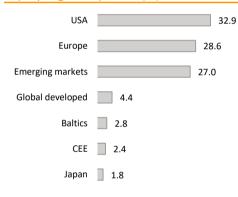
# Asset allocation (%)



#### Fund performance\*



#### Equity region exposure (%)



#### **Historical Performance\***

	YTD	1 month	3 months	1 year	2 years	3 years	5 years	Inception
Performance	-2.9%	0.5%	3.0%	0.1%	1.0%	2.8%	5.7%	74.5%
Annualized retu	ırn			0.1%	0.5%	0.9%	1.1%	3.4%
Year	2012	2013	2014	2015	2016	2017	2018	2019
Performance	12.4%	4.2%	6.5%	2.3%	3.5%	4.6%	-6.2%	10.6%

Standard deviation of returns (over the last 3 years)


# Fixed Income region exposure (%)



#### Top 10 holdings (%)

Equity portfolio	Weight
Swedbank Robur Access USA A	15.3
Swedbank Robur Access Europa A	13.3
UBS ETF-MSCI Emerging Markets UCITS	12.1
iShares Gold Producers UCITS ETF	1.8
Vanguard FTSE Japan UCITS ETF	0.8
Fixed Income portfolio	
iShares Core Euro Corp Bond UCITS ETF (Dist)	8.9
Luminor Bank AS 1.375% 21.10.2022	5.8
iShares Euro Corp Bond BBB-BB UCITS ETF (Dist)	5.5
AS Citadele banka Eesti filiaal term deposit	4.6
iShares USD Corporate Bond UCITS	3.2

#### Currency exposure (%)



6.8%