

Swedbank Pension Fund V2 (Growth strategy)

Factsheet | Data as of 31 December 2018

Investment principles

Swedbank Pension Fund V2 (Growth Strategy) is a contractual investment fund founded for providing supplementary funded pension. The objective of the Fund is a long-term growth of the value of the Fund's assets by means of investing up to 60% of the assets in equity-risk securities and the remaining part of the assets in bonds, money-market instruments, deposits, immovables and other assets.

Risk and Reward profile

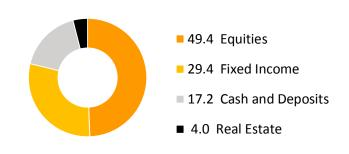
Lower risk						Higher risk		
Potentially lower						Potentially higher		
rewards rewa							wards	
	1	2	3	4	5	6	7	

The categories specified in the risk scale are based on the fluctuation of the value of the Fund's assets during the last five years.

Fund information

Fund Management Company	Swedbank Investeerimisfondid AS
Inception year	2003
ISIN code	EE3600071031
Net Assets (AUM)	22 476 849 EUR
Net Asset Value (NAV)	1.03980 EUR
Management Fee per annum Subscription Fee Redemption Fee	1.30% 0.0% 1.0%

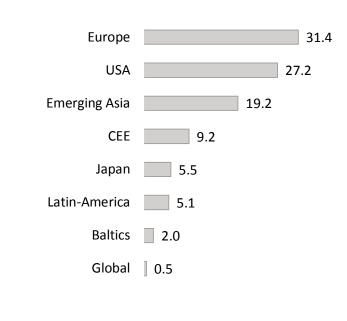
Asset allocation (%)



Fund performance*

Net Asset Value (NAV) 1.20 1.05 0.90 0.75 0.60 11.2018 11.2006 11.2008 11.2010 11.2016 11.2017 11.2004 11.2005 11.2009 11.2012 11.2013 11.2014 11.2015 11.2007 11.2011 11.2003

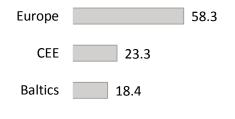
Equity region exposure (%)



Historical Performance*

	YTD	1 month 3	months	1 year	2 years	3 years	5 years Ir	nception
Performance	-6.2%	-3.3%	-5.6%	-6.2%	-1.9%	1.6%	10.6%	62.5%
Annualized return			-6.2%	-1.0%	0.5%	2.0%	3.3%	
Year	2010	2011	2012	2013	2014	2015	2016	2017
Performance	10.5%	-4.6%	12.4%	4.2%	6.5%	2.3%	3.5%	4.6%

Fixed Income region exposure (%)



Standard deviation of returns (over the last 3 years)

4.4%

Top 10 holdings (%)

Equity portfolio	Weight	
Swedbank Robur Access Asien	8.3	
AMUNDI MSCI EUROPE UCITS ETF	7.7	
iShares Core S&P 500 ETF (USD) ETF	5.2	
Vanguard S&P 500 ETF	4.6	
SPDR S&P 500 ETF TRUST	3.6	
Fixed Income portfolio		
Luminor Bank AS term deposit	8.4	
Coop Bank AS term deposit	4.4	
AMUNDI 12 M-I	3.9	
iShares Core Euro Corp Bond UCITS ETF (Dist)	3.6	
iShares Euro Corp Bond BBB-BB UCITS ETF (Dist)	2.9	

Currency exposure (%)

