

# Swedbank Pension Fund V2 (Growth strategy)

Factsheet | Data as of 31 July 2018

#### Investment principles

Swedbank Pension Fund V2 (Growth Strategy) is a contractual investment fund founded for providing supplementary funded pension. The objective of the Fund is a long-term growth of the value of the Fund's assets by means of investing up to 60% of the assets in equity-risk securities and the remaining part of the assets in bonds, money-market instruments, deposits, immovables and other assets.

## Risk and Reward profile

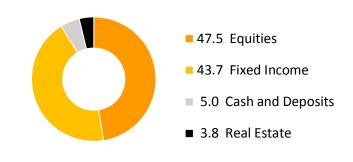
Lower risk						Higher risk			
Poten	tially lo	ower				Potentially higher			
rewards							re	wards	
	1	2	3	4	5	6	7		

The categories specified in the risk scale are based on the fluctuation of the value of the Fund's assets during the last five years.

#### **Fund information**

Fund Management Company	Swedbank Investeerimisfondid AS
Inception year	2003
ISIN code	EE3600071031
Net Assets (AUM)	23 191 658 EUR
Net Asset Value (NAV)	1.10490 EUR
Management Fee per annum	1.30%
Subscription Fee	0.0%
Redemption Fee	1.0%

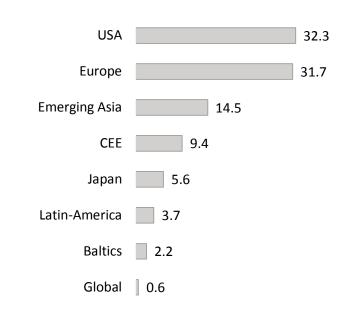
## Asset allocation (%)



## Fund performance\*

#### Net Asset Value (NAV) 1.20 1.05 0.90 0.75 0.60 11.2016 11.2006 11.2008 11.2010 11.2004 11.2005 11.2009 11.2013 11.2014 11.2017 11.2007 11.2011 11.2012 11.2015


### Equity region exposure (%)



#### **Historical Performance\***

	YTD	1 month 3 months		1 year	2 years	3 years	5 years Ir	nception
Performance	-0.4%	1.2%	0.6%	1.7%	7.1%	4.6%	20.7%	72.7%
Annualized return				1.7%	3.5%	1.5%	3.8%	3.8%
Year	2010	2011	2012	2013	2014	2015	2016	2017
Performance	10.5%	-4.6%	12.4%	4.2%	6.5%	2.3%	3.5%	4.6%

Fixed Income region exposure (%)



Standard deviation of returns (over the last 3 years)

5.0%

# Top 10 holdings (%)

Equity portfolio	Weight
AMUNDI MSCI EUROPE UCITS ETF	6.3
Swedbank Robur Access Asien	6.2
iShares Core S&P 500 ETF (USD) ETF	5.6
Vanguard S&P 500 ETF	4.9
SPDR S&P 500 ETF TRUST	4.8
Fixed Income portfolio	
AMUNDI 12 M-I	8.4
Allianz Euro Oblig Court Term ISR	7.4
AMUNDI 6 M-I	3.6
iShares Core Euro Corp Bond UCITS ETF (Dist)	3.5
iShares Euro Corp Bond BBB-BB UCITS ETF (Dist)	2.8

## Currency exposure (%)

