

# Swedbank Pension Fund V2 (Growth Strategy)

# Factsheet | Data as of 31 January 2018

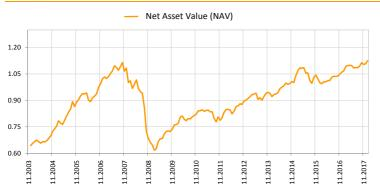
#### Investment principles

Swedbank Pension Fund V2 (Growth Strategy) is a contractual investment fund founded for providing supplementary funded pension. The objective of the Fund is a long-term growth of the value of the Fund's assets by means of investing up to 60% of the assets in equity-risk securities and the remaining part of the assets in bonds, money-market instruments, deposits, immovables and other assets.

#### Fund information

Fund Management Company	Swedbank Investeerimisfondid AS
Fund Manager	Katrin Rahe
Inception year	2003
ISIN code	EE3600071031
Net Assets (AUM)	22 772 929 EUR
Net Asset Value (NAV)	1.12490 EUR
Management Fee per annum	1.30%
Subscription Fee	0.0%
Redemption Fee	1.0%

#### Fund performance\*



#### **Historical Performance\***

YTD		1 month 3 months		1 year 2 year		3 years	5 years Inception	
Performance	1.4%	1.4%	1.0%	5.4%	12.4%	8.2%	23.6%	75.8%
Annualized return			5.4%	6.0%	2.7%	4.3%	4.1%	
Year	2010	2011	2012	2013	2014	2015	2016	2017
Performance	10.5%	-4.6%	12.4%	4.2%	6.5%	2.3%	3.5%	4.6%

Standard deviation of returns (over the last 3 years)

# Top 10 holdings (%)

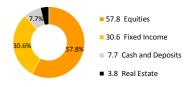
Equity portfolio	Weight	
Swedbank Robur Access Asien	8.9	
Vanguard S&P 500 Index Fund ETF Shares USA	8.5	
Lyxor UCITS ETF MSCI Europe	6.2	
Amundi ETF MSCI Europe UCITS ETF	5.8	
iShares Core S&P 500 ETF (USD) ETF	5.3	
Fixed Income portfolio		
AMUNDI 12 M-I	4.6	
iShares Core Euro Corporate Bond UCITS ETF	3.6	
iShares Euro Corporate Bond BBB-BB UCITS ETF	2.9	
Luminor Bank Deposit (EUR)	2.9	
iShares Euro Corporate Bond Interest Rate Hedged	2.6	

# Risk and Reward profile

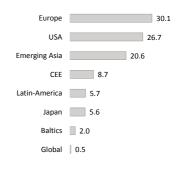
Lower risk					Higher risk			
Potentially lower					Potentially higher			
rewards rewards							wards	
	1	2	3	4	5	6	7	

The categories specified in the risk scale are based on the fluctuation of the value of the Fund's assets during the last five years.

# Asset allocation (%)



# Equity region exposure (%)



# Fixed Income region exposure (%)



# Currency exposure (%)



The value of fund units may rise or fall over time. The fund's historical performance does not promise or offer any indications regarding future performance. This document and the information contained herein does not constitute investment recommendation or investment advice. Please read fund's rules and for prospectus available on the web-site www.swedbank.ee/fondid. For further information please contact Swedbank Investment Support on phone at +372 foil 31066, Mone-Fy 8.30am - 6pm or visit nearest Swedbank Tranch.

5.3%