

Swedbank Pension Fund V30 (Balanced strategy)

Factsheet | Data as of 31 January 2022

Investment principles

The fund is a voluntary pension fund. Its main purpose is to provide the funds' unit holders with additional income in addition to the state pension after reaching the retirement age. Up to 30% of the fund's assets may be invested in instruments with equity risk, with the remaining portion of the fund's assets invested in bonds, money market instruments, deposits, immovables and other assets permitted by legislation.

Risk and Reward profile

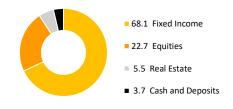
Lower risk					Higher risk			
Potentially lower					Potentially higher			
rewar	rewards							
	1	2	3	4	5	6	7	

The categories specified in the risk scale are based on the fluctuation of the value of the Fund's assets during the last five years.

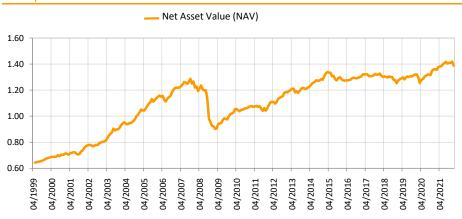
Fund information

Fund Management Company Swedbank Investeerimisfondid AS Portfolio Managers Ene Õunmaa, Katrin Rahe, Pertti Rahnel Inception year 1998 EE3600007530 ISIN code 19 861 880 EUR Net Assets (AUM) Net Asset Value (NAV) 1.38790 EUR Ongoing Charge 0.95% Subscription Fee 0% Redemption Fee 1%

Asset allocation (%)



Fund performance*




Equity region exposure (%)



Historical Performance*

	YTD	1 month	3 months	1 year	2 years	3 years	5 years	Inception
Performance	-2.2%	-2.2%	-1.5%	2.0%	5.1%	8.9%	6.4%	116.8%
Annualized retu	ırn			2.0%	2.5%	2.9%	1.3%	3.5%
Year	2014	2015	2016	2017	2018	2019	2020	2021
Performance	5.4%	0.5%	1.2%	1.4%	-5.0%	5.3%	3.0%	4.4%

Fixed Income region exposure (%)



Standard deviation of returns (over the last 3 years)

3.8%

Top 10 holdings (%)

Equity portfolio	Weight
Swedbank Robur Access Global	6.2
Swedbank Robur Access Europa	4.0
UBS ETF-MSCI Emerging Markets UCITS	3.6
Swedbank Robur Access Edge Glo	3.3
Swedbank Robur Access Edge Eme	1.5
Fixed Income portfolio	
iShares Euro Corp Bond BBB-BB UCITS ETF (Dist)	9.6
iShares JP Morgan ESG USD EM Bond UCITS ETF	5.6
iShares Core Euro Corp Bond UCITS ETF (Dist)	2.9
Swedbank Robur Corporate Bond Europe High Yield A	2.6
iShares USD Corporate Bond UCITS	2.4

Currency exposure (%)

