

Swedbank Pension Fund V30 (Balanced strategy)

Factsheet | Data as of 31 January 2020

Investment principles

Swedbank Pension Fund V30 (Balanced Strategy) is a contractual investment fund founded for providing supplementary funded pension. The objective of the Fund is a long-term growth of the value of the Fund's assets by means of investing up to 30% of the assets in equity-risk securities and the remaining part of the assets in bonds, money-market instruments, deposits, immovables and other assets.

Risk and Reward profile

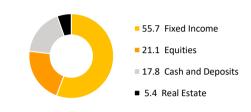
| Lower risk | | | | | Higher risk 🔪 | | | |
|------------|-----------|------|---|---|---------------|------|---------|--------|
| Poten | tially lo | ower | | | | Pote | ntially | higher |
| rewar | ds | | | | | | re | wards |
| | 1 | 2 | 3 | 4 | 5 | 6 | 7 | |

The categories specified in the risk scale are based on the fluctuation of the value of the Fund's assets during the last five years.

Fund information

Fund Management Company
Inception year
ISIN code
Set Salva S

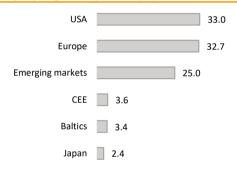
Asset allocation (%)



Fund performance*

Net Asset Value (NAV) 1.35 1.20 1.05 0.90 0.75 0.60 666,776 0.75 0.60 67,700

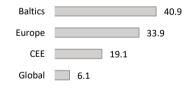
Equity region exposure (%)



Historical Performance*

| motorical i circimanec | | | | | | | | |
|------------------------|-------|---------|----------|--------|---------|---------|---------|-----------|
| | YTD | 1 month | 3 months | 1 year | 2 years | 3 years | 5 years | Inception |
| Performance | 0.0% | 0.0% | 1.1% | 3.6% | -0.5% | 1.2% | 0.9% | 106.2% |
| Annualized retu | ırn | | | 3.6% | -0.3% | 0.4% | 0.2% | 3.6% |
| Year | 2012 | 2013 | 2014 | 2015 | 2016 | 2017 | 2018 | 2019 |
| Performance | 11.7% | 2.5% | 5.4% | 0.5% | 1.2% | 1.4% | -5.0% | 5.3% |

Fixed Income region exposure (%)



Standard deviation of returns (over the last 3 years)

2.7%

Top 10 holdings (%)

| Equity portfolio | Weight |
|--|--------|
| Swedbank Robur Access USA A | 7.0 |
| Swedbank Robur Access Europa A | 6.9 |
| UBS ETF-MSCI Emerging Markets UCITS | 5.3 |
| Vanguard FTSE Japan UCITS ETF | 0.5 |
| EC Private Equity Fund of Funds SICAV-FIS | 0.5 |
| Fixed Income portfolio | |
| Luminor Bank AS 1.375% 21.10.2022 | 7.8 |
| iShares Core Euro Corp Bond UCITS ETF (Dist) | 6.4 |
| iShares Euro Corp Bond BBB-BB UCITS ETF (Dist) | 5.1 |
| Citadele AS term deposit | 4.4 |
| Government of Spain 0.050% 31.01.2021 | 3.8 |

Currency exposure (%)

| EUR | | 83.7 |
|-----|------|------|
| SEK | 13.9 | |
| USD | 2.2 | |
| JPY | 0.3 | |
| | | |
| | | |
| | | |