

Swedbank Pension Fund K4 (Equity Strategy)

Factsheet | Data as of 31 March 2018

Investment principles

Swedbank Pension Fund K4 (Equity Strategy) is a contractual investment Fund founded for providing mandatory funded pension. The objective of the Fund is a long-term growth of the value of the Fund's assets by means of investing up to 50% of the assets in equity-risk securities and alltogether up to 75% in equity funds, equity and other instruments similar to equity and the remaining part of the assets in bonds, money market instruments, deposits, immovables and other assets.

Risk and Reward profile

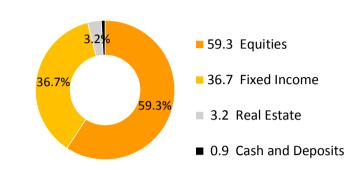
Lower	risk			Higher risk				
Potentially lower						Potentially higher		
rewar	ds						re	wards
	1	2	3	4	5	6	7	

The categories specified in the risk scale are based on the fluctuation of the value of the Fund's assets during the last five years.

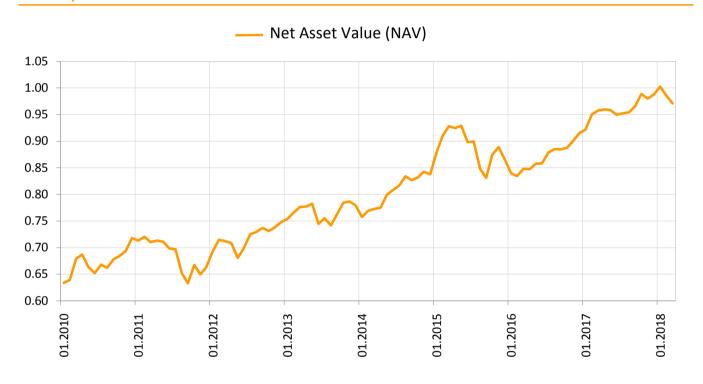
Fund information

Fund Management Company Swedbank Investeerimisfondid AS Katrin Rahe **Fund Manager** Inception year 2010 ISIN code EE3600103248 Net Assets (AUM) 266 956 207 EUR 0.97098 EUR Net Asset Value (NAV) 0.85% Management Fee per annum Subscription Fee 0% **Redemption Fee** 0%

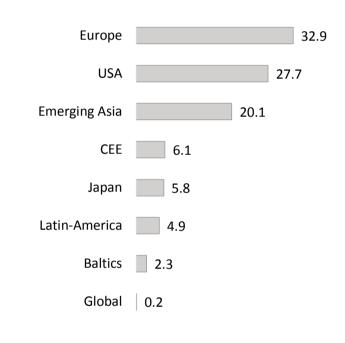
Asset allocation (%)



Fund performance*



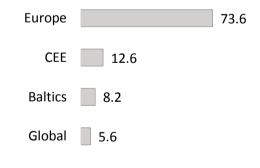
Equity region exposure (%)



Historical Performance*

YTD	1 month 3	months	1 year	2 years	3 years	5 years li	nception
-1.7%	-1.5%	-1.7%	1.4%	14.5%	4.6%	25.1%	51.9%
n			1.4%	7.0%	1.5%	4.6%	5.2%
2010	2011	2012	2013	2014	2015	2016	2017
12.3%	-7.6%	12.7%	4.2%	7.5%	3.4%	5.7%	7.9%
	-1.7% n	-1.7% -1.5% n 2010 2011	-1.7% -1.5% -1.7% n	-1.7% -1.5% -1.7% 1.4% n 1.4%	-1.7% -1.5% -1.7% 1.4% 14.5% 1.4% 7.0% 2010 2011 2012 2013 2014	-1.7% -1.5% -1.7% 1.4% 14.5% 4.6% 1.4% 7.0% 1.5% 2010 2011 2012 2013 2014 2015	-1.7% -1.5% -1.7% 1.4% 14.5% 4.6% 25.1% 1.4% 7.0% 1.5% 4.6% 2010 2011 2012 2013 2014 2015 2016

Fixed Income region exposure (%)



Top 10 holdings (%)

Standard deviation of returns (over the last 3 years)

Equity portfolio	Weight	
Swedbank Robur Access Asien	6.3	
Lyxor ETF MSCI AC Asia Ex Japan	4.6	
AMUNDI MSCI EM LATIN AMERICA UCITS ETF (EUR)	2.9	
Lyxor Eastern Europe Index ETF	1.8	
iShares MSCI Turkey UCITS ETF	1.1	
Fixed Income portfolio		
Government of France 1.000% 25.05.2018 (EUR)	9.0	
Spain 4.6%, 30.07.2019 (EUR)	3.7	
Allianz Euro Oblig Court Terme ISR I	2.6	
Italy Buoni Poliennal 4.5% 01.03.2019	2.4	
France 1.000%, 25.05.2019 (EUR)	1.4	

Currency exposure (%)

EUR	64.5
USD	17.0
SEK	7.1
GBP	4.7
JPY	3.5
CHF	□ 2.2
NOK	0.6
DKK	0.3

6.8%