

Swedbank Pension Fund Generation 1970-79

Factsheet | Data as of 31 August 2023

Investment principles

The Fund is a mandatory pension fund. Its main purpose is to provide the Funds' unit holders with additional income in addition to the state pension after reaching the retirement age. The Fund is a lifecycle fund, meaning that the ratio of instruments carrying equity risk in the Fund's assets will be reduced over time pursuant to the conditions and prospectus of the Fund.

Risk and Reward profile


Lower risk							Higher risk		
Potentially lower						Potentially higher			
rewards rew							ewards		
	1	2	3	4	5	6	7	1	

The categories specified in the risk scale are based on the fluctuation of the value of the Fund's assets or the appropriate allocation of assets during the last five years.

Fund information

Fund Management Company Swedbank Investeerimisfondid AS Portfolio Managers Ene Õunmaa, Katrin Rahe, Pertti Rahnel Inception year 2002 ISIN code EE3600019758 827 932 166 EUR Net Assets (AUM) 1.49563 EUR Net Asset Value (NAV) 0.70% **Ongoing Charge** Subscription Fee 0% Redemption Fee

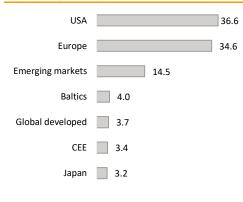
Asset allocation (%)



Fund performance*

Net Asset Value (NAV) 1.80 1.60 1.40 1.20 1.00 0.80 0.60 07/2010 07/2013 07/2016 07/2012 07/2014 07/2008 07/2009 07/2011 7/2002 07/2017 37/2018 07/2019

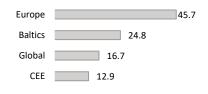
Equity region exposure (%)



Historical Performance*

YTD	1 month	3 months	1 year	2 years	3 years	5 years	Inception
8.8%	-1.4%	2.5%	3.7%	-1.6%	13.7%	18.5%	134.0%
n			3.7%	-0.8%	4.4%	3.5%	4.1%
2015	2016	2017	2018	2019	2020	2021	2022
2.6%	3.4%	5.1%	-3.5%	10.0%	3.9%	13.2%	-12.1%
	8.8% n	8.8% -1.4% n 2015 2016	8.8% -1.4% 2.5% n 2015 2016 2017	8.8% -1.4% 2.5% 3.7% n 3.7% 2015 2016 2017 2018	8.8% -1.4% 2.5% 3.7% -1.6% 3.7% -0.8% 2015 2016 2017 2018 2019	8.8% -1.4% 2.5% 3.7% -1.6% 13.7% n 3.7% -0.8% 4.4% 2015 2016 2017 2018 2019 2020	8.8% -1.4% 2.5% 3.7% -1.6% 13.7% 18.5% n 3.7% -0.8% 4.4% 3.5% 2015 2016 2017 2018 2019 2020 2021

Fixed Income region exposure (%)



Standard deviation of returns (over the last 3 years)

9.4%

Top 10 holdings (%)

Equity portfolio	Weight
Swedbank Robur Access Europa	8.6
Swedbank Robur Access Edge Eme	7.3
Swedbank Robur Globalfond	3.8
Apple Inc	2.0
Amundi Index MSCI World SRI UCITS ETF	1.9
Fixed Income portfolio	
Ignitis Grupe AB 2.000% 21.05.2030	0.9
LHV Group VAR 09.09.2025	0.9
iShares EUR High Yield Corp Bond ESG UCITS ETF	0.7
Swedbank Robur Corporate Bond Europe High Yield A	0.7
UPP Taevavärava Logistics OÜ võlakiri 5.000% 28.02.2029	0.6

Currency exposure (%)

