

Swedbank Pension Fund K60

Factsheet | Data as of 30 April 2022

Investment principles

The fund is a mandatory pension fund. Its main purpose is to provide the funds' unit holders with additional income in addition to the state pension after reaching the retirement age. Up to 60% of the fund's assets may be invested in equities, equity funds, and other equity-like instruments, with the remaining portion of the fund's assets invested in bonds, money market instruments, deposits, immovables and other assets permitted by legislation.

Fund information

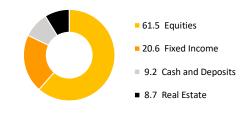
Fund Management Company	Swedbank Investeerimisfondid AS			
Portfolio Managers	Ene Õunmaa, Katrin Rahe, Pertti Rahnel			
Inception year	2002			
ISIN code	EE3600019758			
Net Assets (AUM)	863 252 895 EUR			
Net Asset Value (NAV)	1.46724 EUR			
Ongoing Charge	0.70%			
Subscription Fee	0%			
Redemption Fee	0%			

Risk and Reward profile

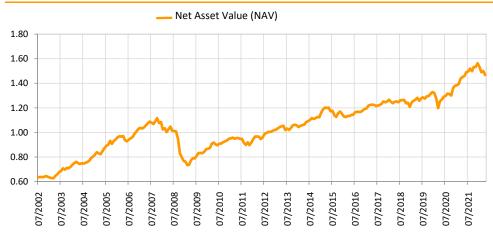
Lower	risk						High	er risk
Potentially lower						Pote	ntially	higher
rewar	ds						re	wards
	1	2	3	4	5	6	7	

The categories specified in the risk scale are based on the fluctuation of the value of the Fund's assets during the last five years.

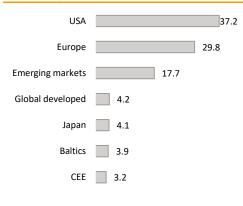
Asset allocation (%)



Fund performance*



Equity region exposure (%)

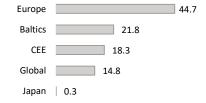


Historical Performance*

	YTD	1 month	3 months	1 year	2 years	3 years	5 years	Inception
Performance	-6.1%	-2.2%	-4.2%	1.1%	17.0%	14.5%	19.7%	129.6%
Annualized retu	rn			1.1%	8.2%	4.6%	3.7%	4.3%
Year	2014	2015	2016	2017	2018	2019	2020	2021
Performance	6.1%	2.6%	3.4%	5.1%	-3.5%	10.0%	3.9%	13.2%

Standard deviation of returns (over the last 3 years) 7.7%

Fixed Income region exposure (%)



Top 10 holdings (%)

Equity portfolio	Weight
Swedbank Robur Access Europa	7.6
UBS ETF-MSCI Emerging Markets UCITS	4.7
Swedbank Robur Access Edge Eme	4.5
Swedbank Robur Globalfond	3.3
Apple Inc	1.6
Fixed Income portfolio	
iShares JP Morgan ESG USD EM Bond UCITS ETF	1.2
Ignitis Grupe AB 2.000% 21.05.2030	1.0
iShares USD Corporate Bond UCITS	1.0
LHV Group VAR 09.09.2025	0.9
Maxima UAB 3.250% 13.09.2023	0.9

Currency exposure (%)

EUR	49.0
USD	25.5
SEK	18.4
JPY	□ 2.4
GBP	■ 1.6
CHF	□ 0.9
CAD	□ 0.8
AUD	0.4
DKK	0.3
HKD	0.3
NOK	0.2
NZD	0.1