

Swedbank Pension Fund K3 (Growth strategy)

Factsheet | Data as of 31 December 2018

Investment principles

Swedbank Pension Fund K3 (Growth Strategy) is a contractual investment Fund founded for providing mandatory funded pension. The objective of the Fund is a long-term growth of the value of the Fund's assets by means of investing up to 50% of the assets in equities, equity funds and other instruments similar to equity and the remaining part of the assets in bonds, money market instruments, deposits, immovables and other assets.

Risk and Reward profile

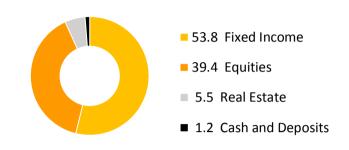
| Lower risk | | | | | | Higher r <u>i</u> sk | | | |
|-------------------|---|---|---|---|--------------------|----------------------|---|--|--|
| Potentially lower | | | | | Potentially higher | | | | |
| rewards | | | | | rewards | | | | |
| | 1 | 2 | 3 | 4 | 5 | 6 | 7 | | |

The categories specified in the risk scale are based on the fluctuation of the value of the Fund's assets during the last five years.

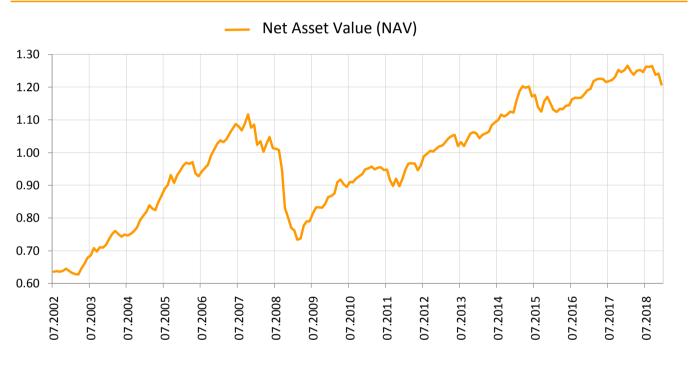
Fund information

| Fund Management Company Inception year ISIN code | Swedbank Investeerimisfondid AS 2002 EE3600019758 |
|--|---|
| Net Assets (AUM) | 950 092 911 EUR |
| Net Asset Value (NAV) | 1.20816 EUR |
| Management Fee per annum | 0.85% |
| Subscription Fee | 0% |
| Redemption Fee | 0% |

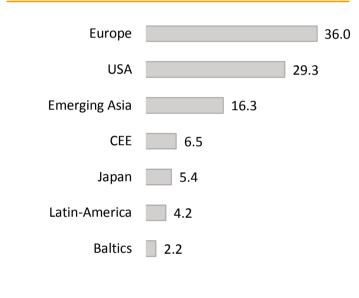
Asset allocation (%)



Fund performance*



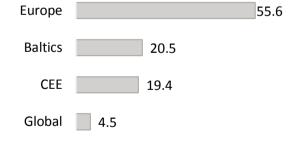
Equity region exposure (%)



Historical Performance*

| | YTD | 1 month 3 months | | 1 year | 2 years | 3 years | 5 years Ir | nception |
|-------------------|-------|------------------|-------|--------|---------|---------|------------|----------|
| Performance | -3.5% | -2.7% | -4.5% | -3.5% | 1.5% | 4.9% | 14.1% | 89.0% |
| Annualized return | | | -3.5% | 0.7% | 1.6% | 2.7% | 3.9% | |
| | | | | | | | | |
| Year | 2010 | 2011 | 2012 | 2013 | 2014 | 2015 | 2016 | 2017 |
| Performance | 9.9% | -3.2% | 10.9% | 3.9% | 6.1% | 2.6% | 3.4% | 5.1% |

Fixed Income region exposure (%)



Standard deviation of returns (over the last 3 years)

3.6%

Top 10 holdings (%)

| Equity portfolio | Weight | |
|--|--------|--|
| Swedbank Robur Access Asien | 4.8 | |
| AMUNDI MSCI EUROPE UCITS ETF | 2.7 | |
| SPDR S&P 500 ETF TRUST | 1.7 | |
| AMUNDI MSCI EM LATIN AMERICA UCITS ETF | 1.7 | |
| Lyxor ETF MSCI AC Asia Ex Japan | 1.5 | |
| Fixed Income portfolio | | |
| Government of Austria RAGB 0.250% 18.10.2019 | 4.4 | |
| Government of Spain 4.6% 30.07.2019 | 3.4 | |
| Government of France 1.000% 25.05.2019 | 3.2 | |
| AMUNDI 12 M-I | 2.5 | |
| Government of Lithuania 0.60% 30.03.2019 | 2.2 | |
| | | |

Currency exposure (%)

