

Swedbank Pension Fund K3 (Growth strategy)

Factsheet | Data as of 30 November 2018

Investment principles

Swedbank Pension Fund K3 (Growth Strategy) is a contractual investment Fund founded for providing mandatory funded pension. The objective of the Fund is a long-term growth of the value of the Fund's assets by means of investing up to 50% of the assets in equities, equity funds and other instruments similar to equity and the remaining part of the assets in bonds, money market instruments, deposits, immovables and other assets.

Risk and Reward profile

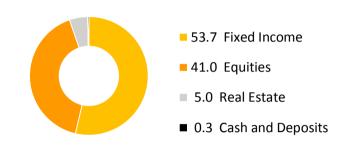
Lower risk						Higher r <u>i</u> sk			
Potentially lower						Potentially higher			
rewards rewards									
	1	2	3	4	5	6	7		

The categories specified in the risk scale are based on the fluctuation of the value of the Fund's assets during the last five years.

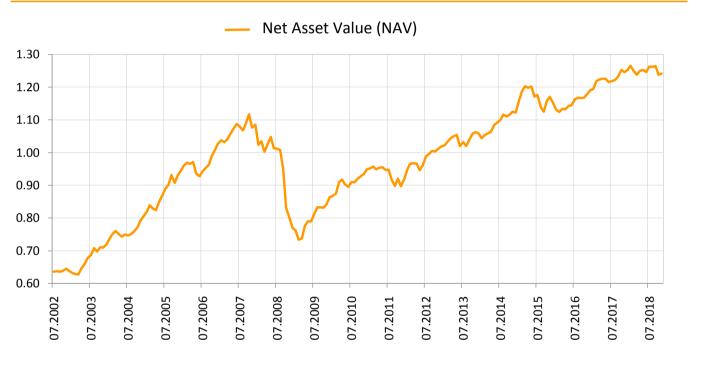
Fund information

Fund Management Company	Swedbank Investeerimisfondid AS
Inception year	2002
ISIN code	EE3600019758
Net Assets (AUM)	968 872 509 EUR
Net Asset Value (NAV)	1.24192 EUR
Management Fee per annum Subscription Fee Redemption Fee	0.85% 0% 0%


Asset allocation (%)



Fund performance*



Equity region exposure (%)



Historical Performance*

YTD	1 month 3	months	1 year	2 years	3 years	5 years I	nception
-0.8%	0.4%	-1.6%	-0.3%	5.4%	6.1%	16.9%	94.3%
Annualized return			-0.3%	2.7%	2.0%	3.2%	4.1%
2010	2011	2012	2013	2014	2015	2016	2017
9.9%	-3.2%	10.9%	3.9%	6.1%	2.6%	3.4%	5.1%
	-0.8% 1 2010	-0.8% 0.4% 2010 2011	-0.8% 0.4% -1.6% 2010 2011 2012	-0.8% 0.4% -1.6% -0.3% -0.3% -0.3% 2010 2011 2012 2013	-0.8% 0.4% -1.6% -0.3% 5.4% -0.3% 2.7% 2010 2011 2012 2013 2014	-0.8% 0.4% -1.6% -0.3% 5.4% 6.1% -0.3% 2.7% 2.0% 2010 2011 2012 2013 2014 2015	-0.8% 0.4% -1.6% -0.3% 5.4% 6.1% 16.9% -0.3% 2.7% 2.0% 3.2% 2010 2011 2012 2013 2014 2015 2016

Fixed Income region exposure (%)

60.5 Europe 19.0 **Baltics** 16.1 Global 4.4

Standard deviation of returns (over the last 3 years)

3.3%

Top 10 holdings (%)	
Equity portfolio	Weight
Swedbank Robur Access Asien	4.9
AMUNDI MSCI EUROPE UCITS ETF	2.4
SPDR S&P 500 ETF TRUST	1.8
AMUNDI MSCI EM LATIN AMERICA UCITS ETF	1.7
Lyxor ETF MSCI AC Asia Ex Japan	1.5
Fixed Income portfolio	
Government of France 1.000% 25.05.2019	5.6
Government of Austria RAGB 0.250% 18.10.2019	5.1
Government of Spain 4.6% 30.07.2019	3.4
AMUNDI 12 M-I	2.4
Government of Lithuania 0.60% 30.03.2019	2.2

Currency exposure (%)

