

# Swedbank Pension Fund K3 (Growth Strategy)

Factsheet | Data as of 28 February 2018

#### Investment principles

Swedbank Pension Fund K3 (Growth Strategy) is a contractual investment Fund founded for providing mandatory funded pension. The objective of the Fund is a long-term growth of the value of the Fund's assets by means of investing up to 50% of the assets in equities, equity funds and other instruments similar to equity and the remaining part of the assets in bonds, money market instruments, deposits, immovables and other assets.

#### Risk and Reward profile

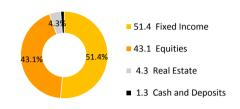
Lower risk						Higher r <u>is</u> k			
Potentially lower						Potentially higher			
rewards rewa							wards		
	1	2	3	4	5	6	7		

The categories specified in the risk scale are based on the fluctuation of the value of the Fund's assets during the last five years.

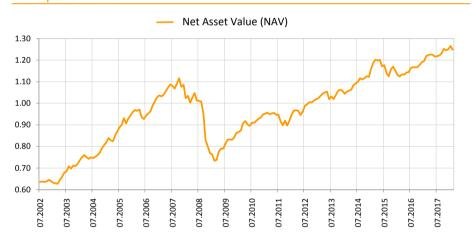
#### **Fund information**

Fund Management Company Swedbank Investeerimisfondid AS Fund Manager Katrin Rahe Inception year 2002 EE3600019758 ISIN code Net Assets (AUM) 912 734 467 EUR Net Asset Value (NAV) 1.24883 EUR Management Fee per annum 0.85% Subscription Fee 0% Redemption Fee 0%

#### Asset allocation (%)



#### Fund performance\*



#### Equity region exposure (%)




#### **Historical Performance\***

	YTD	1 month 3	months	1 year	2 years	3 years	5 years li	nception
Performance	-0.2%	-1.4%	0.3%	2.5%	11.1%	5.1%	20.9%	95.4%
Annualized return				2.5%	5.4%	1.7%	3.9%	4.4%
Year	2010	2011	2012	2013	2014	2015	2016	2017
Performance	9.9%	-3.2%	10.9%	3.9%	6.1%	2.6%	3.4%	5.1%

Standard deviation of returns (over the last 3 years)

## Fixed Income region exposure (%)



### Top 10 holdings (%)

Equity portfolio	Weight
Swedbank Robur Access Asien	4.2
Lyxor ETF MSCI AC Asia Ex Japan	2.8
Amundi ETF MSCI EM Latin America	1.9
Vanguard S&P 500 Index Fund ETF Shares USA	1.9
Lyxor Eastern Europe Index ETF	1.0
Fixed Income portfolio	
France 1.000%, 25.05.2019 (EUR)	5.6
Allianz Euro Oblig Court Terme ISR I	5.5
Spain 4.6%, 30.07.2019 (EUR)	3.7
Austria RAGB 0.250% 18.10.2019	3.5
Italy Buoni Poliennal 4.5% 01.03.2019	2.3

#### Currency exposure (%)

	, , , , , , , , , , , , , , , , , , , ,	
EUR		73.9
USD	13.5	
SEK	4.7	
GBP	■ 3.2	
JPY	■ 2.5	
CHF	1.5	
NOK	0.4	
DKK	0.2	

4.2%