

# Swedbank Pension Fund K3 (Growth Strategy)

## Factsheet | Data as of 31 December 2017

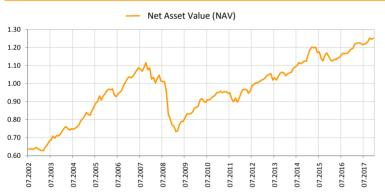
## **Investment principles**

Swedbank Pension Fund K3 (Growth Strategy) is a contractual investment Fund founded for providing mandatory funded pension. The objective of the Fund is a long-term growth of the value of the Fund's assets by means of investing up to 50% of the assets in equities, equity funds and other instruments similar to equity and the remaining part of the assets in bonds, money market instruments, deposits, immovables and other assets.

### Fund information

Fund Management Company	Swedbank Investeerimisfondid AS
Fund Manager	Katrin Rahe
Inception year	2002
ISIN code	EE3600019758
Net Assets (AUM)	899 466 354 EUR
Net Asset Value (NAV)	1.25157 EUR
Management Fee per annum	0.92%
Subscription Fee	0%
Redemption Fee	0%

## Fund performance\*



#### Historical Performance\*

	YTD	1 month 3	months	1 year	2 years	3 years	5 years I	nception
Performance	5.1%	0.5%	1.6%	5.1%	8.7%	11.5%	22.8%	95.8%
Annualized return				5.1%	4.3%	3.7%	4.2%	4.4%
Year	2010	2011	2012	2013	2014	2015	2016	2017
Performance	9.9%	-3.2%	10.9%	3.9%	6.1%	2.6%	3.4%	5.1%

Standard deviation of returns (over the last 3 years)

## Top 10 holdings (%)

Equity portfolio	Weight
Swedbank Robur Access Asien	4.2
Amundi ETF MSCI Europe UCITS ETF	3.3
Lyxor ETF MSCI AC Asia Ex Japan	2.9
Amundi ETF MSCI EM Latin America	2.2
Vanguard S&P 500 Index Fund ETF Shares USA	1.5
Fixed Income portfolio	
France 1.000%, 25.05.2019 (EUR)	6.9
Spain 4.6%, 30.07.2019 (EUR)	3.8
Austria RAGB 0.250% 18.10.2019	3.6
Luminor Bank Deposit (EUR)	3.2
Italy Buoni Poliennal 4.5% 01.03.2019	2.4

#### Risk and Reward profile

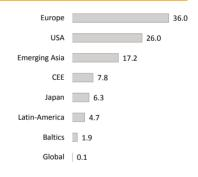
Lower risk						Higher risk			
Poten	Potentially lower Potentially high							higher	
rewards rewards									
	1	2	3	4	5	6	7		

The categories specified in the risk scale are based on the fluctuation of the value of the Fund's assets during the last five years.


## Asset allocation (%)




## Equity region exposure (%)



### Fixed Income region exposure (%)



#### Currency exposure (%)



The value of fund units may rise or fall over time. The fund's historical performance does not promise or offer any indications regarding future performance. This document and the information contained herein does not constitute investment recommendation or investment advice. Please read fund's nulse and prospectus available on the web-site www.swedbank.ee/fondid. For further information please contact Swedbank Investment Support on phone at +327 613 1606, Mon-Fry 8.30am - 6 pm or visit nearest Swedbank horest Swedbank Investment Support to phone at +327 613 1606, Mon-Fry 8.30am - 6 pm or visit nearest Swedbank Investment Support to phone at +327 613 1606, Mon-Fry 8.30am - 6 pm or visit nearest Swedbank Investment Support to phone at +327 613 1606, Mon-Fry 8.30am - 6 pm or visit nearest Swedbank Investment Support to phone at +327 613 1606, Mon-Fry 8.30am - 6 pm or visit nearest Swedbank Investment Support to phone at +327 613 1606, Mon-Fry 8.30am - 6 pm or visit nearest Swedbank Investment Support to phone at +327 613 1606, Mon-Fry 8.30am - 6 pm or visit nearest Swedbank Investment Support to phone at +327 613 1606, Mon-Fry 8.30am - 6 pm or visit nearest Swedbank Investment Support to phone at +327 613 1606, Mon-Fry 8.30am - 6 pm or visit nearest Swedbank Investment Support to phone at +327 613 1606, Mon-Fry 8.30am - 6 pm or visit nearest Swedbank Investment Support to phone at +327 613 1606, Mon-Fry 8.30am - 6 pm or visit nearest Swedbank Investment Support to phone at +327 613 1606, Mon-Fry 8.30am - 6 pm or visit nearest Swedbank Investment Support to phone at +327 613 1606, Mon-Fry 8.30am - 6 pm or visit nearest Swedbank Investment August Investment Investment Investment Investment Investment Investment Investment Investme

4 7%