

Swedbank Pension Fund K2 (Balanced strategy)

Factsheet | Data as of 30 June 2019

Investment principles

Fund information Fund Management Company

Inception year

Net Assets (AUM)

Subscription Fee

Redemption Fee

Net Asset Value (NAV)

ISIN code

Swedbank Pension Fund K2 (Balanced Strategy) is a contractual investment fund founded for providing mandatory funded pension. The objective of the Fund is a long-term growth of the value of the Fund's assets by means of investing up to 25% of the assets in equities, equity funds and other instruments similar to equity and the remaining part of the assets in bonds, money market instruments, deposits, immovables and other assets.

2002 EE3600019741

0.79%

0%

0%

334 928 146 EUR 0.99453 EUR

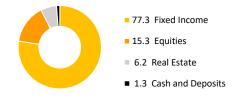
Swedbank Investeerimisfondid AS

Risk and Reward profile



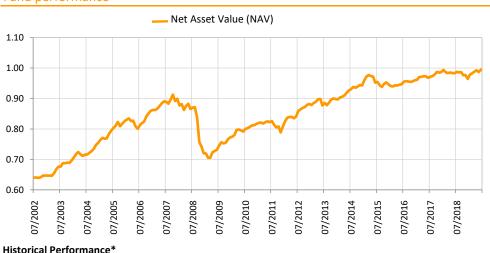
The categories specified in the risk scale are based on the fluctuation of the value of the Fund's assets during the last five years.

Asset allocation (%)



Fund performance*

Management Fee per annum



| | YTD | 1 month | 3 months | 1 year | 2 years | 3 years | 5 years | Inception | |
|-------------------|-------|---------|----------|--------|---------|---------|---------|-----------|--|
| Performance | 3.1% | 0.8% | 0.7% | 1.2% | 2.7% | 5.0% | 7.4% | 55.6% | |
| Annualized return | | | 1.2% | 1.4% | 1.6% | 1.4% | 2.6% | | |
| Year | 2011 | 2012 | 2013 | 2014 | 2015 | 2016 | 2017 | 2018 | |
| Performance | -1.0% | 9.1% | 1.8% | 5.0% | 0.4% | 1.5% | 2.8% | -2.3% | |
| | | | | | | | | | |


Standard deviation of returns (over the last 3 years)

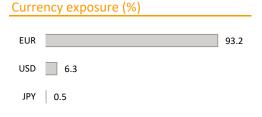
| Top 10 holdings (%) | | | | | | |
|---|--------|--|--|--|--|--|
| Equity portfolio | Weight | | | | | |
| AMUNDI MSCI EUROPE UCITS ETF | 3.9 | | | | | |
| UBS ETF-MSCI Emerging Markets UCITS | 3.7 | | | | | |
| Vanguard S&P 500 ETF | 3.3 | | | | | |
| SPDR S&P 500 ETF TRUST | 1.9 | | | | | |
| EC Private Equity Fund of Funds SICAV-FIS | 1.0 | | | | | |
| Fixed Income portfolio | | | | | | |
| Government of Spain 0.050% 31.01.2021 | 7.1 | | | | | |
| Estonia Treasury Bill 10.06.2020 | 4.5 | | | | | |
| Government of Spain 0.750% 30.07.2021 | 4.3 | | | | | |
| Luminor Bank 1.500% 18.10.2021 | 2.8 | | | | | |
| Government of Lithuania 2.1% 28.08.2021 | 2.7 | | | | | |

Equity region exposure (%)



Fixed Income region exposure (%)





The value of fund units may rise or fall over time. The fund's historical performance does not promise or offer any indications regarding future performance. This document and the information contained herein does not constitute investment recommendation or investment advice. Please read fund's rules and prospectus available on the web-site www.swedbank.ee/fondid. For further information please contact Swedbank Investment Support on phone at +372 613 1606, Mon-Fry 8.30am - 6pm or visit nearest Swedbank branch.

1.9%