

# Swedbank Pension Fund K10

Factsheet | Data as of 31 January 2022

## Investment principles

The fund is a mandatory pension fund. Its main purpose is to provide the funds' unit holders with additional income in addition to the state pension after reaching the retirement age. At least 90% of the fund's assets are invested in bonds, money market instruments, deposits at credit institutions, and other assets permitted by legislation, and in units or equities of funds whose assets are invested mainly in the aforementioned assets. The rest of the fund's assets may be invested in equities, immovable and other assets permitted by legislation.

## Risk and Reward profile

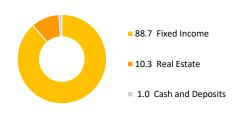
Lower	risk						Highe	er risk
Potentially lower					Potentially higher			
rewards rewards							wards	
	1	2	3	4	5	6	7	

The categories specified in the risk scale are based on the fluctuation of the value of the Fund's assets during the last five years.

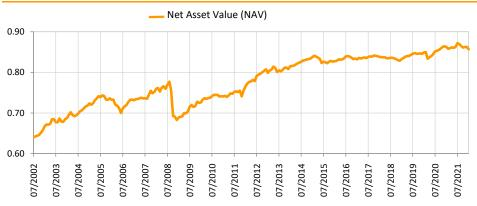
#### **Fund information**

Fund Management Company Portfolio Managers Inception year	Swedbank Investeerimisfondid AS Ene Õunmaa, Katrin Rahe, Pertti Rahnel 2002
ISIN code  Net Assets (AUM)	EE3600019733 42 632 055 EUR
Net Asset Value (NAV) Ongoing Charge	0.85705 EUR 0.37%
Subscription Fee	0%
Redemption Fee	0%

#### Asset allocation (%)



## Fund performance\*




### Fixed Income region exposure (%)



#### **Historical Performance\***

	YTD	1 month	3 months	1 year	2 years	3 years	5 years	Inception
Performance	-0.6%	-0.6%	-0.5%	-0.7%	0.9%	2.9%	3.0%	34.1%
Annualized retu	rn			-0.7%	0.5%	1.0%	0.6%	1.5%
Year	2014	2015	2016	2017	2018	2019	2020	2021
Performance	3.2%	-0.9%	0.9%	0.7%	-1.3%	2.0%	2.2%	-0.2%

#### Currency exposure (%)



Standard deviation of returns (over the last 3 years)

### 1.7%

# Top 10 holdings (%)

100 10 10 10 10 10 10 10 10 10 10 10 10	
Fixed Income portfolio	Weight
Luminor Bank AS 0.792% 03.12.2024	4.7
Swedbank AB 0.200% 12.01.2028	2.9
Stellantis NV 4.500% 07.07.2028	2.9
Traton Finance Luxembourg SA 0.750% 24.03.2029	2.7
Volkswagen Financial Services AG 3.375% 06.04.2028	2.7
Altum AS 1.300% 07.03.2025	2.5
Signify NV 2.000% 11.05.2024	2.5
ING Groep VAR 26.05.2031	2.4
EQT AB 0.875% 14.05.2031	2.3
UPM-Kymmene Oyj 0.125% 19.11.2028	2.3

# Fixed Income portfolio by modified duration (%)

