

Swedbank Pension Fund K10

Factsheet | Data as of 31 March 2020

Investment principles

Swedbank Pension Fund K10 is a contractual investment fund founded for providing mandatory funded pension. At least 90% of the fund's assets are invested in bonds, money market instruments, deposits and other assets permitted under legislation. The rest of the fund's assets may be invested in equities, equity funds and other equity-like instruments, immovables and other assets permitted by legislation. Conservative strategy focuses on bonds and its objective is the preservation of capital and moderate growth primarily in shorter horizon.

Risk and Reward profile

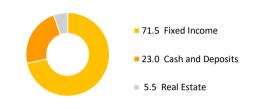
Lower risk						Higher risk		
Poten	tially l	ower				Pote	ntially	higher
rewards rewar						wards		
	1	2	3	4	5	6	7	

The categories specified in the risk scale are based on the fluctuation of the value of the Fund's assets during the last five years.

Fund information


Fund Management Company	Swedbank Investeerimisfondid AS			
Inception year	2002			
ISIN code	EE3600019733			
Net Assets (AUM)	67 251 213 EUR			
Net Asset Value (NAV)	0.83356 EUR			
Ongoing Charge	0.37%			
Subscription Fee	0%			
Redemption Fee	0%			

Asset allocation (%)



Fund performance*

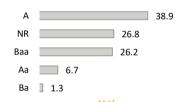
Fixed Income region exposure (%)



Historical Performance*

	YTD	1 month	3 months	1 year	2 years	3 years	5 years	Inception
Performance	-1.4%	-1.9%	-1.4%	-0.6%	-0.4%	-0.1%	-0.6%	30.4%
Annualized retu	ırn			-0.6%	-0.2%	0.0%	-0.1%	1.5%
Year	2012	2013	2014	2015	2016	2017	2018	2019
Performance	6.9%	0.0%	3.2%	-0.9%	0.9%	0.7%	-1.3%	2.0%

Fixed Income portfolio by ratings (%)



Currency exposure (%)

EUR		97.3
USD	』 2.7	

Standard deviation of returns (over the last 3 years)

1.4%

Top 10 holdings (%)

Fixed Income portfolio	Weight
Luminor Bank 1.500% 18.10.2021	5.2
AS Citadele banka Eesti filiaal term deposit	4.5
Luminor Bank AS 1.375% 21.10.2022	3.8
Government of Lithuania 0.300% 04.05.2021	3.7
Coop Bank AS term deposit	3.7
Eesti Energia 2.384% 22.09.2023	2.3
Government of France 0.000% 25.02.2022	2.0
Government of Lithuania 2.1% 28.08.2021	1.8
Government of Poland 0.500% 20.12.2021	1.8
Latvenergo AS 1.9% 10.06.2022	1.7

Fixed Income portfolio by modified duration (%)

