

# Swedbank Pension Fund K10

Factsheet | Data as of 31 October 2019

#### Investment principles

Swedbank Pension Fund K10 is a contractual investment fund founded for providing mandatory funded pension. At least 90% of the fund's assets are invested in bonds, money market instruments, deposits and other assets permitted under legislation. The rest of the fund's assets may be invested in equities, equity funds and other equity-like instruments, immovables and other assets permitted by legislation. Conservative strategy focuses on bonds and its objective is the preservation of capital and moderate growth primarily in shorter horizon.

### Risk and Reward profile

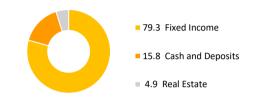
Lower	risk						Highe	er risk
Poten	tially l	ower	r Potentially higher					
rewards rewar						wards		
	1	2	3	4	5	6	7	

The categories specified in the risk scale are based on the fluctuation of the value of the Fund's assets during the last five years.

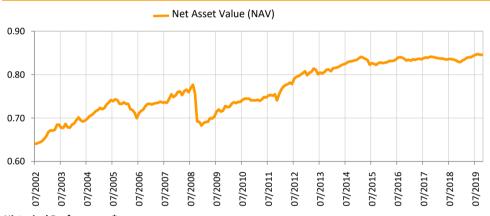
### **Fund information**

**Fund Management Company** Swedbank Investeerimisfondid AS Inception year EE3600019733 ISIN code 66 340 105 EUR Net Assets (AUM) Net Asset Value (NAV) 0.84572 EUR Management Fee per annum 0.29% Subscription Fee 0% 0% Redemption Fee

## Asset allocation (%)




### Fund performance\*



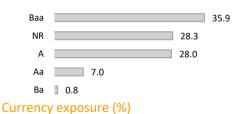
#### **Historical Performance\***

YTD	1 month	3 months	1 year	2 years	3 years	5 years	Inception
2.1%	0.0%	0.0%	1.5%	0.5%	1.1%	1.7%	32.3%
1			1.5%	0.3%	0.4%	0.3%	1.6%
2011	2012	2013	2014	2015	2016	2017	2018
1.9%	6.9%	0.0%	3.2%	-0.9%	0.9%	0.7%	-1.3%
	2.1%	2.1% 0.0% 1 2011 2012	2.1% 0.0% 0.0% 1 2011 2012 2013	2.1% 0.0% 0.0% 1.5% 1.5% 2011 2012 2013 2014	2.1% 0.0% 0.0% 1.5% 0.5% 1.5% 0.3% 2011 2012 2013 2014 2015	2.1% 0.0% 0.0% 1.5% 0.5% 1.1% 1.5% 0.3% 0.4% 2011 2012 2013 2014 2015 2016	2.1% 0.0% 0.0% 1.5% 0.5% 1.1% 1.7% 1.5% 0.3% 0.4% 0.3% 2011 2012 2013 2014 2015 2016 2017

# Fixed Income region exposure (%)



### Fixed Income portfolio by ratings (%)



EUR		98.4
LISD	1 16	

Standard deviation of returns (over the last 3 years)

# 0.8%

## Top 10 holdings (%)

Fixed Income portfolio	Weight
Luminor Bank AS term deposit	8.3
Coop Bank AS term deposit	4.5
Government of Lithuania 0.300% 04.05.2021	3.8
AMUNDI 6 M-I	3.5
Luminor Bank 1.500% 18.10.2021	3.4
Government of Lithuania 0.400% 16.08.2023	2.6
Eesti Energia 2.384% 22.09.2023	2.4
City of Tallinn FRN 29.11.2027	1.9
Government of Lithuania 2.1% 28.08.2021	1.8
Latvenergo AS 1.9% 10.06.2022	1.7

# Fixed Income portfolio by modified duration (%)

