

# Swedbank Pension Fund K1 (Conservative Strategy)

August 31, 2014

## **Investment Principles**

Swedbank Pension Fund K1 (Conservative Strategy) is a contractual investment fund founded for providing mandatory funded pension. The objective of the Fund is a long-term growth of the value of the Fund's assets by means of investing 100% of the assets in bonds, money market instruments, deposits, investment funds, which assets may be invested in the above securities and deposits, and other similar assets. The Fund invests neither in equities and immovables nor respective investment funds.

## **General information**

**Fund Management Company** Swedbank Investeerimisfondid AS Fund Manager Katrin Rahe 2002 Inception Net Asset Value (NAV) 0.82962 EUR Net Assets 48 682 121 EUR Weighted average rating Weighted average modified duration, years 2.5 0.90% Management Fee per annum Subscription Fee 0.0% Redemption Fee 1.0%

### Risk level

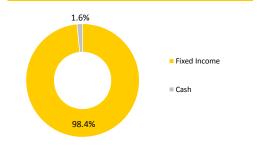
Lower risk			Higher risk					
Typically lo	;	Typically higher rewards						
								1
	1	2	3	4	5	6	7	
					_	_		

The categories specified in the risk scale are based on the fluctuation of the value of the Fund's assets during the last five years.

2.5%

Standard deviation of returns (over the last 3 years)

## Portfolio by instruments

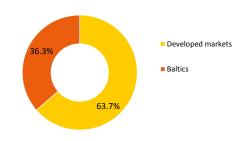


## Fund performance\*

# - Net Asset Value (NAV) 0.84 0.81 0.78 0.75 0.69 0.66 0.63 0.63 0.69 0.60 0.63 0.60

YTD	1 month	3 months	1 year	2 years	3 years	5 years	Inception
2.7%	0.4%	0.9%	3.4%	4.4%	10.1%	15.3%	29.8%
			3.4%	2.2%	3.3%	2.9%	2.2%
2006	2007	2008	2009	2010	2011	2012	2013
-0.4%	2.6%	-9.3%	6.2%	2.2%	1.9%	6.9%	0.0%
	2.7%	<ul><li>2.7% 0.4%</li><li>2006 2007</li></ul>	2.7% 0.4% 0.9% 2006 2007 2008	2.7% 0.4% 0.9% 3.4% 3.4% 2006 2007 2008 2009	2.7%     0.4%     0.9%     3.4%     4.4%       3.4%     2.2%       2006     2007     2008     2009     2010	2.7%     0.4%     0.9%     3.4%     4.4%     10.1%       3.4%     2.2%     3.3%       2006     2007     2008     2009     2010     2011	2.7%     0.4%     0.9%     3.4%     4.4%     10.1%     15.3%       3.4%     2.2%     3.3%     2.9%       2006     2007     2008     2009     2010     2011     2012

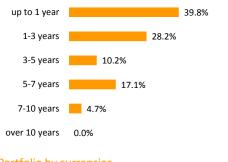
# Portfolio by regions



## Portfolio by ratings



## Portfolio by modified duration



# Portfolio by currencies



## Largest investments TOP 10

Largest investments TOP 10	
Portfolio	Weight
Latvia T-Bond due 04.10.2018	4.3%
iShares Barclays Euro Corporate Bond Interest Rate Hedged	3.1%
iShares Euro Ultrashort Bond UCITS ETF	3.1%
Rabobank EUR 3.875% 20.04.2016	2.9%
Credit Suisse AG (GUERNSEY) 2.875% 24.9.2015	2.7%
Deposit - Pohjola Bank Plc Estonian Branch	2.7%
Volkswagen International Finance EUR 1.875% 15.05.17	2.2%
Deposit - Swedbank AS (EUR)	2.1%
Deposit- Nordea Bank Finland Plc Estonia Branch (EUR)	2.1%
BNP Paribas EUR 3.75% 25.11.2020	1.9%

<sup>\*</sup> The value of fund units may rise or fall over time. The fund's historical performance does not promise or offer any indications regarding future performance.