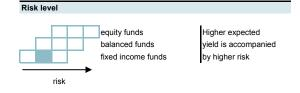
Hansa Pension Fund K1 (Conservative Strategy)

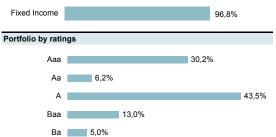


Investment Principles

Hansa Pension Fund K1 (Conservative Strategy) is a contractual investment fund founded for providing mandatory funded pension. The objective of the Fund's investment activity is to achieve long-term, stable capital growth. The Fund's assets shall be invested in the bonds, money market instruments and other similar assets of either Estonian or foreign origin. The Fund's assets shall not be invested in equities or investment funds which invest in equities.

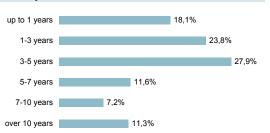


Cash 3,2%



Portfolio by modified duration

В 2,2%



Portfolio by currencies

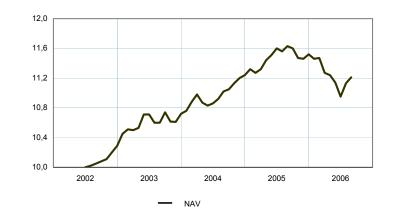
TRY	1,5%			
SKK	1,3%			
PLN	4,1%			
HUF	3,7%			
CZK	0,6%			
USD	4,2%			
LTL	1,0%			
EEK		16,2%		
EUR				67,4%

argest investments	
Bonds	Weight
T. Rowe Price Euro Corp Fund	8,0%
France 3.5% 01.2009	6,5%
Germany 3.75% 01.2015	4,7%
Julius Baer EUR Corp Fund	4,6%
DWS Investment Eur Convergence Bond Fund	4,4%
T. Rowe Price Global Emerging Markets Fund	4,2%
Hansa Eastern Europe Bond Fund	4,2%
ABN AMRO Asset Management	4,2%
Hansa Fixed Income Fund	3,7%
Germany 3.5% 10.2009	3,2%

The value of the Fund's unit can either grow or decrease in time. The current return of the Fund shall not guarantee the same return in the future. Funds investing in foreign markets are vulnerable to monetary movements, which may lead to a growth or decrease of the net asset value of the Fund's unit. Pension Funds are founded on the basis of Funded Pensions Act. The following payment which conditionally consists of two parts - tax (4% portion of the social tax) and contribution (2% contribution of the state funded pension, withheld by the employee's gross wages) - shall be transferred to the mandatory funded pension account for a person who has joined the funded pension system.

General information	
Fund Management Company	Hansa Investment Funds
Fund Manager	Robert Kitt
Inception	2002
Contact	Hansapank offices and tel. 631 0310
	www.hansa.ee/funds
Net Asset Value (NAV)	11,21 EEK
Net Assets	218 598 777 EEK
Management Fee per annum	1,19%
Subscription Fee	1,5%
Redemption Fee	1,0%
Benchmark	EPI100
Weighted average rating	A
Weighted average modified duration, years	3,4
Statistics (computed over 3 years) Standard Deviation	2,9%

Fund performance



	YTD	1 month	3 months	1 year	3 years	5 years	Inception
Performance	-2,7%	0,7%	0,6%	-3,6%	5,8%		12,1%
Annualized				-3,6%	1,9%		2,8%

	2003	2004	2005	2006	2007	2008	2009
Performance	4,2%	4,9%	2,5%				